DISCUSSION OF "THE AGGREGATE IMPLICATIONS OF REGIONAL BUSINESS CYCLES" BY MARTIN BERAJA, ERIK HURST, AND JUAN OSPINA

Robert E. Hall
Hoover Institution and Department of Economics
Stanford University
NBFR

NBER EFG July 11, 2015

1

Aggregate wages and prices stayed on their historical track during the Great Recession, but dropped well below in states where unemployment rose the most

Aggregate wages and prices stayed on their historical track during the Great Recession, but dropped well below in states where unemployment rose the most

Wages are not very sticky at the state level, so they can't be sticky in the aggregate

Aggregate wages and prices stayed on their historical track during the Great Recession, but dropped well below in states where unemployment rose the most

Wages are not very sticky at the state level, so they can't be sticky in the aggregate

An assumption that wages adapt over time to the marginal rate of substitution is sufficient, by itself, to identify a general-equilibrium SVAR

Aggregate wages and prices stayed on their historical track during the Great Recession, but dropped well below in states where unemployment rose the most

Wages are not very sticky at the state level, so they can't be sticky in the aggregate

An assumption that wages adapt over time to the marginal rate of substitution is sufficient, by itself, to identify a general-equilibrium SVAR

The immobility of wages and prices during the Great Recession was the result of driving forces that offset the forces that would otherwise have resulted in declines

2

MEASURING STATE-LEVEL COST-OF-LIVING CHANGES

The paper assumes that the consumption bundle is produced by only two inputs, one with a common price in all states and the other state-specific

MEASURING STATE-LEVEL COST-OF-LIVING CHANGES

The paper assumes that the consumption bundle is produced by only two inputs, one with a common price in all states and the other state-specific

It also assumes that the factor shares of the two inputs are the same across states

MEASURING STATE-LEVEL COST-OF-LIVING CHANGES

The paper assumes that the consumption bundle is produced by only two inputs, one with a common price in all states and the other state-specific

It also assumes that the factor shares of the two inputs are the same across states

An implication of these assumptions is that the cost of living change has a common component and a component for which the price of groceries is a perfect proxy

MEASURING STATE-LEVEL COST-OF-LIVING CHANGES

The paper assumes that the consumption bundle is produced by only two inputs, one with a common price in all states and the other state-specific

It also assumes that the factor shares of the two inputs are the same across states

An implication of these assumptions is that the cost of living change has a common component and a component for which the price of groceries is a perfect proxy

Then the paper uses scanner data from grocery stores to measure the cost of living

3

VALIDATION OF THE COST-OF-LIVING INFERENCE USING CPI DATA

The CPI is not available by state but is available for 27 metro areas

VALIDATION OF THE COST-OF-LIVING INFERENCE USING CPI DATA

The CPI is not available by state but is available for 27 metro areas

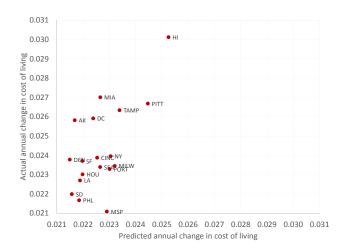
Useful to study the relation between the log-change of the overall CPI and the log-change of the food component of the CPI for the years from 2004 through 2014

4

REGRESSION TO INFER OVERALL INFLATION FROM FOOD INFLATION, 2004 THROUGH 2014

Constant	0.015 (0.004)
Food inflation	0.27 (0.15)
Adjusted R ²	0.083

Inferences by metro area



The assumptions needed to infer the state-level cost-of-living index from the food index are implausible and not supported by the geographic CPI data

The assumptions needed to infer the state-level cost-of-living index from the food index are implausible and not supported by the geographic CPI data

The paper assumes that the elasticity of the state-level cost of living index with respect to the state-level food-price index is 2, reflecting the higher share of non-tradables in the cost-of-living bundle compared to food

The assumptions needed to infer the state-level cost-of-living index from the food index are implausible and not supported by the geographic CPI data

The paper assumes that the elasticity of the state-level cost of living index with respect to the state-level food-price index is 2, reflecting the higher share of non-tradables in the cost-of-living bundle compared to food

But the value of the elasticity from the regression using CPI data is only 0.27, and 2 is very strongly rejected

The assumptions needed to infer the state-level cost-of-living index from the food index are implausible and not supported by the geographic CPI data

The paper assumes that the elasticity of the state-level cost of living index with respect to the state-level food-price index is 2, reflecting the higher share of non-tradables in the cost-of-living bundle compared to food

But the value of the elasticity from the regression using CPI data is only 0.27, and 2 is very strongly rejected

The cost of living measured by the method in the paper seems likely to have a large amount of noise—the authors' belief that geographical CPI indexes are also unreliable means we have no handle on local price measurement

Joint Behavior of Aggregates

	Unemployment rate, percent	Price level	Wage index (ECI)	Real wage (ratio)
2007	4.6	207.3	105.5	0.509
2010	9.6	218.1	112.6	0.516
Gross change, percent	5.0	5.05	6.51	1.47
Benchmark annual growth rate, percent		2.83	3.28	0.45
Benchmark, percent		8.49	9.83	1.34
Change relative to benchmark		-3.44	-3.31	0.13
Per percentage point of unemployment increase		-0.69	-0.66	0.02
Paper's finding using state data		-0.46	-1.23	-0.77

GE MODEL

All the challenging issues of modern macro in one section of the paper

GE MODEL

All the challenging issues of modern macro in one section of the paper

But a central phenomenon is missing: unemployment, even though unemployment is prominent in the measurement part of the paper

9

SVAR

Novel point: the entire VAR is identified by what seems to be a plausible restriction on wage adjustment

SVAR

Novel point: the entire VAR is identified by what seems to be a plausible restriction on wage adjustment

As in SVARs in general, the assumption of zero correlation of driving forces is critical but not rationalized

SVAR

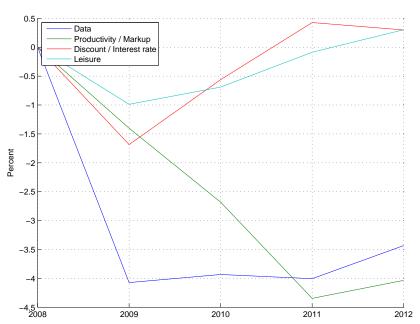
Novel point: the entire VAR is identified by what seems to be a plausible restriction on wage adjustment

As in SVARs in general, the assumption of zero correlation of driving forces is critical but not rationalized

No product demand driving force—unable to deal with strong evidence that bank stress caused a huge squeeze on households

.

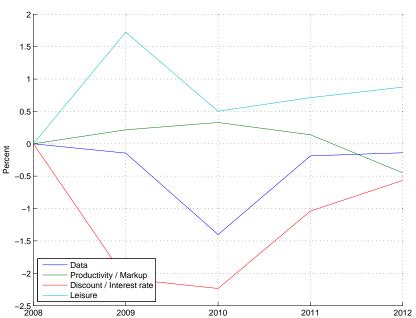
EMPLOYMENT DECOMPOSITION



PRICE DECOMPOSITION



WAGE DECOMPOSITION



No basis for the claim that the aggregate price-unemployment slope is different from the state level one

No basis for the claim that the aggregate price-unemployment slope is different from the state level one

Effective critique of sticky wages as an explanation of low aggregate wage-unemployment slope

No basis for the claim that the aggregate price-unemployment slope is different from the state level one

Effective critique of sticky wages as an explanation of low aggregate wage-unemployment slope

The mysterious productivity/markup driving forces needs a lot more attention, as it is the key to the explanation of the collapse of employment and lack of wage declines

No basis for the claim that the aggregate price-unemployment slope is different from the state level one

Effective critique of sticky wages as an explanation of low aggregate wage-unemployment slope

The mysterious productivity/markup driving forces needs a lot more attention, as it is the key to the explanation of the collapse of employment and lack of wage declines

Unemployment schizophrenia—it's a key indicator of labor-market conditions, but does not appear in the model

.