Instructor: lancu, Dan Subject: OIT Catalog & Section: 624, 01 Course Title: MODELS AND APPS INVENTORY MNGM Enrollment: 7 Responses Incl Declines: 7 (Declined: 0)

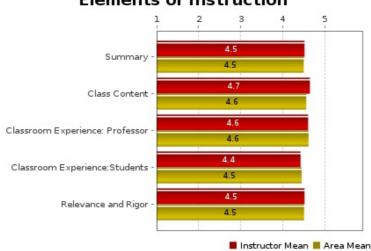
#### 1. Comments

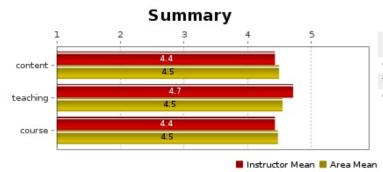
Provide comments about the course, positive and negative, to be seen by the instructor only. Constructive comments on how to improve the course are encouraged.

- Perhaps the instructor should give 10 full weeks of lectures.
- Dan,<br/>
  <br/>
  I would personally prefer having lectures for the whole quarter and not presentations. Although it is valuable for our presentation skills I feel I didn't learn as much as I would if we had lectures. Apart from that the class is excellent and you really are a very talented instructor!

Instructor: Iancu, Dan Subject: OIT Catalog & Section: 624, 01 Course Title: MODELS AND APPS INVENTORY MNGM Enrollment: 7 Responses Incl Declines: 7 (Declined: 0)

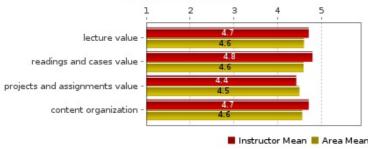
### Elements of Instruction





	Response Rate	Mear	Mediar	Std Dev	Exceptiona	Very Good	Good	lFai	rPoor
content	100%	4.4	4	0.5	3	4	0	0	0
teaching	100%	4.7	5	0.4	5	2	0	0	0
course	100%	4.4	4	0.5	3	4	0	0	0

#### Class Content

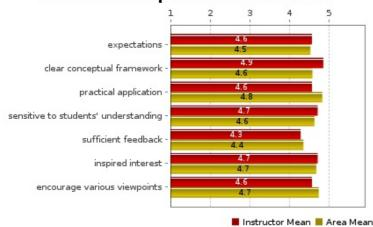


	Response Rate	Mea	nMedia	n Std Dev	5.	04.	03.	02.	01.	0 1.0
lecture value	100%	4.7	5	0.4	5	2	0	0	0	0
readings and cases value	100%	4.8	5	0.4	4	1	0	0	0	2
projects and assignments value	100%	4.4	5	0.9	5	0	2	0	0	0
content organization	100%	4.7	5	0.4	5	2	0	0	0	0

Scales:

■ Instructor Mean ■ Area Mean 5.0 - Strongly Agree; 4.0 - Agree; 3.0 - Unsure; 2.0 - Disagree; 1.0 - Strongly Disagree; -1.0 - NA;

### Classroom Experience: Professor

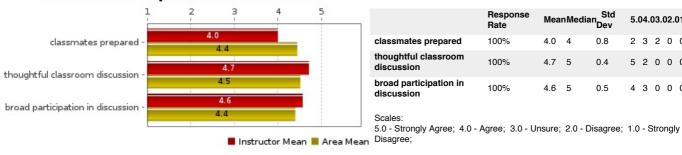


	Response Rate	Mea	nMedia	Std n <sub>Dev</sub>	5.	04.	03.	02.	01.0
expectations	100%	4.6	5	0.5	4	3	0	0	0
clear conceptual framework	<b>k</b> 100%	4.9	5	0.3	6	1	0	0	0
practical application	100%	4.6	5	0.5	4	3	0	0	0
sensitive to students' understanding	100%	4.7	5	0.4	5	2	0	0	0
sufficient feedback	100%	4.3	4	0.7	3	3	1	0	0
inspired interest	100%	4.7	5	0.4	5	2	0	0	0
encourage various viewpoints	100%	4.6	5	0.5	4	3	0	0	0

Scales:

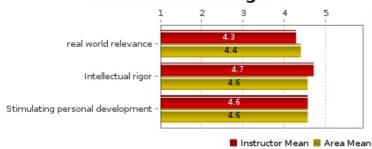
5.0 - Strongly Agree; 4.0 - Agree; 3.0 - Unsure; 2.0 - Disagree; 1.0 - Strongly Disagree;

# Classroom Experience:Students



	Response Rate	MeanMedian Std Dev		5.	.04.03.02		02.	2.01.0	
classmates prepared	100%	4.0	4	8.0	2	3	2	0	0
thoughtful classroom discussion	100%	4.7	5	0.4	5	2	0	0	0
broad participation in discussion	100%	4.6	5	0.5	4	3	0	0	0

# **Relevance and Rigor**



	Response Rate	Mear	Mediar	Std Dev	Very High	High	nModerate	eLov	Very Low
real world relevance	100%	4.3	4	0.7	3	3	1	0	0
Intellectual rigor	100%	4.7	5	0.4	5	2	0	0	0
Stimulating personal development	100%	4.6	5	0.5	4	3	0	0	0

enrolled	Career interest		backgrou	nd
MBA 1 0%	Directly related to my career	100%	Slight	71%
MBA 2 0%	Not directly related to my career	0%	Moderate	29%
Sloan 0%	Not sure	0%	Extensive	0%
PhD 86%				
Other 14%				

preparation time	cla	sses missed	quantitative background				
<b>0-2 hours</b> 14%	0	86%	Slight	0%			
<b>2-4 hours</b> 29%	1	14%	Moderate	43%			
<b>4-6 hours</b> 29%	2	0%	Extensive	57%			
<b>6-8 hours</b> 0%	3	0%					
8 hours 29%	4	0%					