EE359 – Lecture 10 Outline

• Announcements:

- Project proposals due tomorrow midnight (post, email link)
- Midterm will be Nov. 9 6-8pm
 - No HW that week, may extend next week's HW deadline
 - Exam open book/notes, covers thru Chp. 7.
 - Midterm review date/timeTBD. Brief in-class summary as well
 - SCPD students can take exam on campus or remotely
 - More MT announcements next week (practice MTs)
- MGF approach for average P_s
- Combined average and outage P_s
- Doppler and delay spread effect on error probability
- Introduction to diversity
- Combining techniques

Review of Last Lecture

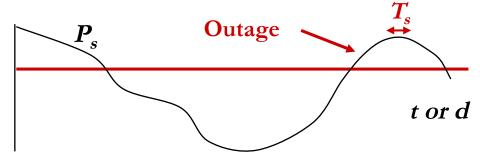
- Focus on linear modulation
- P_s approximation in AWGN:
- $P_s \approx \alpha_M Q\left(\sqrt{\beta_M \gamma_s}\right)$
- Nearest neighbor error dominates

$$Q\left(\sqrt{\frac{d_{s_i s_j}^2}{N_0 B}}\right) >> Q\left(\sqrt{\frac{d^2}{N_0 B}}\right) \quad for \ d_{s_i s_j} < d$$
Correction

board lecture

- Probability of error in fading is random
 - Characterized by outage, average Ps, combination
- Outage probability

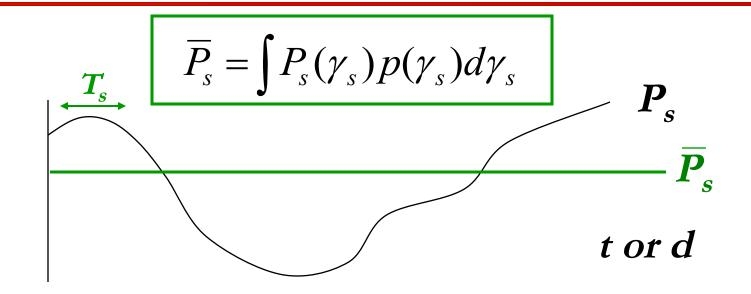
 $P_{s(target)}$



Used when $T_c >> T_s$

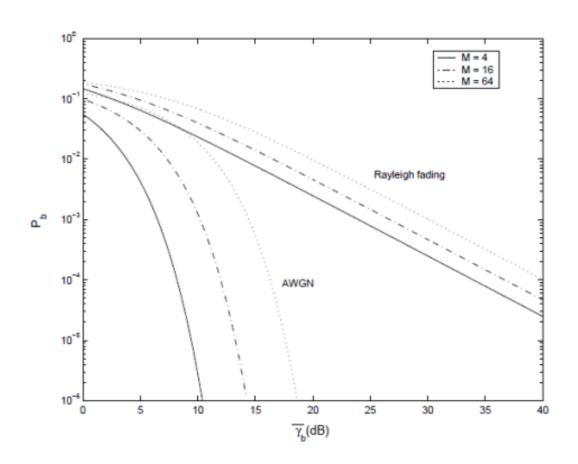
- Probability P_s is above target; Probability γ_s below target
- Fading severely degrades performance

Review Continued: Average P_s



- Expected value of random variable P_s
- Used when $T_c \sim T_s$
- Error probability much higher than in AWGN alone
- Rarely obtain average error probability in closed form
 - Probability in AWGN is Q-function, double infinite integral

Average Probability of Error



Fading severely degrades performance

Alternate Q Function Representation

Chap. 6.2 & 6.3.3 Cover in HW, not lecture

Traditional Q function representation

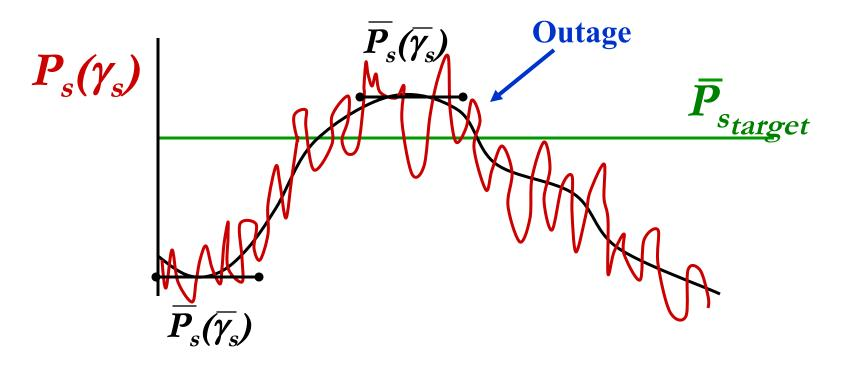
$$Q(z) = p(x > z) = \int_{z}^{\infty} \frac{1}{\sqrt{2\pi}} e^{-x^{2}/2} dx, \quad x \sim N(0,1)$$

- Infinite integrand, argument in integral limits
- Average P_e entails infinite integral over Q(z)
- Craig's representation: $Q(z) = \frac{1}{\pi} \int_0^{\pi/2} e^{-z^2/(\sin^2 \varphi)} d\varphi$
 - Very useful in fading and diversity analysis

$$\overline{P}_{s} = \frac{\alpha}{\pi} \int_{0}^{\pi} M_{\gamma_{s}} \left(\frac{-g}{\sin^{2} x} \right) dx \qquad M_{\gamma_{s}} \text{ is MGF of fading distribution}$$

$$\gamma_{s}, \text{ g depends on modulation}$$

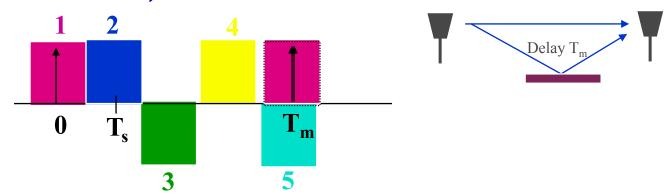
Combined outage and average P_s



- Used in combined shadowing and flat-fading
- \bullet \overline{P}_s varies slowly, locally determined by flat fading
- Declare outage when P_s above target value

Delay Spread (ISI) Effects

• Delay spread exceeding a symbol time causes ISI (self interference).



- ISI leads to irreducible error floor: $\overline{P}_{b,floor} \approx (\sigma_{T_m}/T_s)^2$
 - Increasing signal power increases ISI power
- ISI imposes data rate constraint: T_s>>T_m (R_s<<B_c)

$$R \leq \log_2(M) \times \sqrt{\overline{P}_{b,floor}}/\sigma_{T_m}^2$$

Doppler Effects

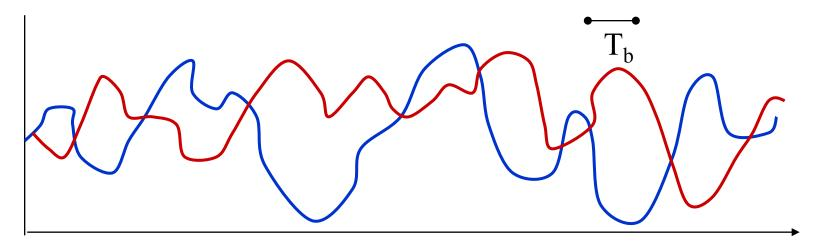
- High doppler causes channel phase to decorrelate between symbols
- Leads to an irreducible error floor for differential modulation
 - Increasing power does not reduce error
- Error floor depends on f_DT_b as

$$P_{floor} = \frac{1 - J_0(2\pi f_D T_b)}{2} \approx .5(\pi f_D T_b)^2$$

Introduction to Diversity

• Basic Idea

- Send same bits over independent fading paths
 - Independent fading paths obtained by time, space, frequency, or polarization diversity
- Combine paths to mitigate fading effects



Combining Techniques

- Selection Combining
 - Fading path with highest gain used
- Maximal Ratio Combining
 - All paths cophased and summed with optimal weighting to maximize combiner output SNR
- Equal Gain Combining
 - All paths cophased and summed with equal weighting
- Array/Diversity gain
 - Array gain is from noise averaging (AWGN and fading)
 - Diversity gain is change in BER slope (fading)

Our focus

Main Points

- Fading greatly increases average P_s or required power for a given target P_s with some outage
- Alternate Q function approach simplifies P_s calculation, especially its average value in fading
 - Average P_s becomes a Laplace transform.
- In fast/slow fading, outage due to shadowing, probability of error averaged over fast fading pdf
- Need to combat flat fading or waste lots of power
 - Adaptive modulation and diversity are main techniques to combat flat fading: adapt to fading or remove it
- Delay spread causes irreducible error floor at high data rates
 - Doppler causes irreducible error floor at low data rates
- Diversity overcomes fading effects by combining fading paths
 - Typically entails penalty in rate, bandwidth, complexity, or size.