## Lecture 7: Policy Gradient I <sup>1</sup>

Emma Brunskill

CS234 Reinforcement Learning.

Winter 2023

Additional reading: Sutton and Barto 2018 Chp. 13

¹With many slides from or derived from David Silver and John Schulman and Pieter Abbeel

# Refresh Your Knowledge. Comparing Policy Performance

- Consider doing experience replay over a finite, but extremely large, set
  of (s,a,r,s') tuples). Q-learning is initialized to 0 everywhere and all
  rewards are positive. Select all that are true
  - ① Assume all tuples were gathered from a fixed, deterministic policy  $\pi$ . Then in the tabular setting, if each tuple is sampled at random and used to do a Q-learning update, and this is repeated an infinite number of times, then there exists a learning rate schedule so that the resulting estimate will converge to the true  $Q^{\pi}$ .
  - In situation (1) (the first option above) the resulting Q estimate will be identical to if one computed an estimated dynamics model and reward model using maximum likelihood evaluation from the tuples, and performed policy evaluation using the estimated dynamics and reward models.
  - If one uses DQN to populate the experience replay set of tuples, then doing experience replay with DQN is always guaranteed to converge to the optimal Q function.
  - On Not sure

# Refresh Your Knowledge. Comparing Policy Performance

- Consider doing experience replay over a finite, but extremely large, set
  of (s,a,r,s') tuples). Q-learning is initialized to 0 everywhere and all
  rewards are positive. Select all that are true
  - Assume all tuples were gathered from a fixed, deterministic policy  $\pi$ . Then in the tabular setting, if each tuple is sampled at random and used to do a Q-learning update, and this is repeated an infinite number of times, then there exists a learning rate schedule so that the resulting estimate will converge to the true  $Q^{\pi}$ .
  - In situation (1) (the first option above) the resulting Q estimate will be identical to if one computed an estimated dynamics model and reward model using maximum likelihood evaluation from the tuples, and performed policy evaluation using the estimated dynamics and reward models.
  - If one uses DQN to populate the experience replay set of tuples, then doing experience replay with DQN is always guaranteed to converge to the optimal Q function.
  - 4 Not sure

Answer: 1 and 2 are true. 3 is false.

#### Last Time: We want RL Algorithms that Perform

- Optimization
- Delayed consequences
- Exploration
- Generalization
- And do it statistically and computationally efficiently

#### Last Time: Generalization and Efficiency

 Can use structure and additional knowledge to help constrain and speed reinforcement learning

#### Class Structure

• Last time: Deep RL

• This time: Policy Search

• Next time: Policy Search Cont.

#### Table of Contents

- 1 Introduction to Policy Search Methods for RL
  - Differentiable Policies
  - Temporal Structure
  - Baseline
  - Alternatives to MC Returns

# Policy-Based Reinforcement Learning

• In the last lecture we approximated the value or action-value function using parameters w,

$$V_{\scriptscriptstyle W}(s) pprox V^{\pi}(s)$$
  $Q_{\scriptscriptstyle W}(s,a) pprox Q^{\pi}(s,a)$ 

- e.g. using  $\epsilon$ -greedy
- In this lecture we will directly parametrize the policy, and will typically use  $\theta$  to show parameterization:

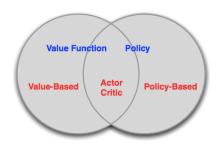
$$\pi_{\theta}(s, a) = \mathbb{P}[a|s; \theta]$$

- ullet Goal is to find a policy  $\pi$  with the highest value function  $V^\pi$
- We will focus again on model-free reinforcement learning



# Value-Based and Policy-Based RL

- Value Based
  - learned Value Function
  - Implicit policy (e.g.  $\epsilon$ -greedy)
- Policy Based
  - No Value Function
  - Learned Policy
- Actor-Critic
  - Learned Value Function
  - Learned Policy



#### Types of Policies to Search Over

- So far have focused on deterministic policies or  $\epsilon$ -greedy policies
- Now we are thinking about direct policy search in RL, will focus heavily on stochastic policies

## Example: Rock-Paper-Scissors



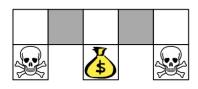
- Two-player game of rock-paper-scissors
  - Scissors beats paper
  - Rock beats scissors
  - Paper beats rock
- Let state be history of prior actions (rock, paper and scissors) and if won or lost
- Is deterministic policy optimal? Why or why not?

## Example: Rock-Paper-Scissors, Vote



- Two-player game of rock-paper-scissors
  - Scissors beats paper
  - Rock beats scissors
  - Paper beats rock
- Let state be history of prior actions (rock, paper and scissors) and if won or lost
  - Deterministic policy is easily exploited by an adversary. System is not Markov. A uniform random policy is optimal (Nash equilibrium).

# Example: Aliased Gridword (1)



- The agent cannot differentiate the grey states
- Consider features of the following form (for all N, E, S, W)

$$\phi(s, a) = 1$$
 (wall to N,  $a = \text{move E}$ )

Compare value-based RL, using an approximate value function

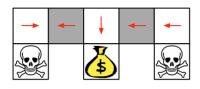
$$Q_{\theta}(s,a) = f(\phi(s,a);\theta)$$

To policy-based RL, using a parametrized policy

$$\pi_{\theta}(s, a) = g(\phi(s, a); \theta)$$

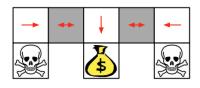


# Example: Aliased Gridworld (2)



- Under aliasing, an optimal deterministic policy will either
  - move W in both grey states (shown by red arrows)
  - move E in both grey states
- Either way, it can get stuck and never reach the money
- Value-based RL learns a near-deterministic policy
  - ullet e.g. greedy or  $\epsilon$ -greedy
- So it will traverse the corridor for a long time

# Example: Aliased Gridworld (3)



An optimal stochastic policy will randomly move E or W in grey states

$$\pi_{ heta}(\text{wall to N and S, move E}) = 0.5$$

$$\pi_{\theta}$$
 (wall to N and S, move W) = 0.5

- It will reach the goal state in a few steps with high probability
- Policy-based RL can learn the optimal stochastic policy

## Policy Objective Functions

- Goal: given a policy  $\pi_{\theta}(s, a)$  with parameters  $\theta$ , find best  $\theta$
- But how do we measure the quality for a policy  $\pi_{\theta}$ ?
- ullet In episodic environments can use policy value at start state  $V(s_0, heta)$
- For simplicity, today will mostly discuss the episodic case, but can easily extend to the continuing / infinite horizon case

#### Policy optimization

- Policy based reinforcement learning is an optimization problem
- ullet Find policy parameters heta that maximize  $V(s_0, heta)$

#### Table of Contents

- ② Gradient-free Policy Optimization
  - Differentiable Policies
  - Temporal Structure
  - Baseline
  - Alternatives to MC Returns

#### Policy optimization

- Policy based reinforcement learning is an optimization problem
- ullet Find policy parameters heta that maximize  $V(s_0, heta)$
- Can use gradient free optimization
  - Hill climbing
  - Simplex / amoeba / Nelder Mead
  - Genetic algorithms
  - Cross-Entropy method (CEM)
  - Covariance Matrix Adaptation (CMA)

# Human-in-the-Loop Exoskeleton Optimization (Zhang et al. Science 2017)

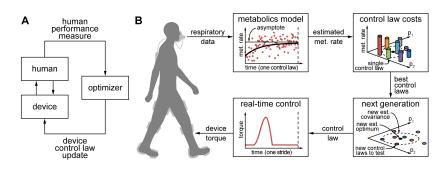


Figure: Zhang et al. Science 2017

 Optimization was done using CMA-ES, variation of covariance matrix evaluation

#### Gradient Free Policy Optimization

 Can often work embarrassingly well: "discovered that evolution strategies (ES), an optimization technique that's been known for decades, rivals the performance of standard reinforcement learning (RL) techniques on modern RL benchmarks (e.g. Atari/MuJoCo)" (https://blog.openai.com/evolution-strategies/)

#### **Gradient Free Policy Optimization**

- Often a great simple baseline to try
- Benefits
  - Can work with any policy parameterizations, including non-differentiable
  - Frequently very easy to parallelize
- Limitations
  - Typically not very sample efficient because it ignores temporal structure

#### Policy optimization

- Policy based reinforcement learning is an optimization problem
- ullet Find policy parameters heta that maximize  $V(s_0, heta)$
- Can use gradient free optimization:
- Greater efficiency often possible using gradient
  - Gradient descent
  - Conjugate gradient
  - Quasi-newton
- We focus on gradient descent, many extensions possible
- And on methods that exploit sequential structure

# Policy Gradient

- Define  $V(\theta) = V(s_0, \theta)$  to make explicit the dependence of the value on the policy parameters [but don't confuse with value function approximation, where parameterized value function]
- Assume episodic MDPs (easy to extend to related objectives, like average reward)

## Policy Gradient

- Define  $V^{\pi_{\theta}} = V(s_0, \theta)$  to make explicit the dependence of the value on the policy parameters
- Assume episodic MDPs
- Policy gradient algorithms search for a *local* maximum in  $V(s_0, \theta)$  by ascending the gradient of the policy, w.r.t parameters  $\theta$

$$\Delta\theta = \alpha\nabla_{\theta}V(s_0,\theta)$$

• Where  $\nabla_{\theta} V(s_0, \theta)$  is the policy gradient

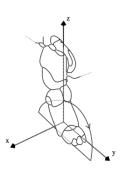
$$abla_{ heta}V(s_0, heta) = egin{pmatrix} rac{\partial V(s_0, heta)}{\partial heta_1} \ dots \ rac{\partial V(s_0, heta)}{\partial heta_n} \end{pmatrix}$$

ullet and lpha is a step-size parameter



# Example: Training AIBO to Walk by Finite Difference Policy Gradient<sup>1</sup>





- Goal: learn a fast AIBO walk (useful for Robocup)
- Adapt these parameters by finite difference policy gradient
- Evaluate performance of policy by field traversal time

<sup>&</sup>lt;sup>1</sup>Kohl and Stone. Policy gradient reinforcement learning for fast quadrupedal locomotion. ICRA 2004. http://www.cs.utexas.edu/ai-lab/pubs/icra04.pdf

# Summary of Benefits of Policy-Based RL

#### Advantages:

- Better convergence properties
- Effective in high-dimensional or continuous action spaces
- Can learn stochastic policies

#### Disadvantages:

- Typically converge to a local rather than global optimum
- Evaluating a policy is typically inefficient and high variance

Shortly will see some ideas to help with this last limitation

#### Table of Contents

- 3 Score functions and Policy Gradient
  - Differentiable Policies
  - Temporal Structure
  - Baseline
  - Alternatives to MC Returns

#### Table of Contents

- 3 Score functions and Policy Gradient
  - Differentiable Policies
  - Temporal Structure
  - Baseline
  - Alternatives to MC Returns

## Computing the gradient analytically

- We now compute the policy gradient analytically
- ullet Assume policy  $\pi_{ heta}$  is differentiable whenever it is non-zero
- Assume we can calculate gradient  $\nabla_{\theta}\pi_{\theta}(s,a)$  analytically
- What kinds of policy classes can we do this for?

#### Differentiable Policy Classes

- Many choices of differentiable policy classes including:
  - Softmax
  - Gaussian
  - Neural networks

#### Notation: Score Function

- A score function is the derivative of the log of a parameterized probability / likelihood
- Example: let  $p(s; \theta)$  be the probability of state s under parameter  $\theta$
- Then the score function would be

$$\nabla_{\theta} \log p(s; \theta) \tag{1}$$

## Softmax Policy

- Weight actions using linear combination of features  $\phi(s, a)^T \theta$
- Probability of action is proportional to exponentiated weight

$$\pi_{\theta}(s,a) = e^{\phi(s,a)^T \theta} / (\sum_{a} e^{\phi(s,a)^T \theta})$$

ullet The score function is  $abla_{ heta} \log \pi_{ heta}(s, a) =$ 

## Softmax Policy

- Weight actions using linear combination of features  $\phi(s, a)^T \theta$
- Probability of action is proportional to exponentiated weight

$$\pi_{\theta}(s,a) = e^{\phi(s,a)^T \theta} / (\sum_{a} e^{\phi(s,a)^T \theta})$$

The score function is

$$abla_{ heta} \log \pi_{ heta}(s, \mathsf{a}) = \phi(s, \mathsf{a}) - \mathbb{E}_{\pi_{ heta}}[\phi(s, \cdot)]$$

## Gaussian Policy

- In continuous action spaces, a Gaussian policy is natural
- Mean is a linear combination of state features  $\mu(s) = \phi(s)^T \theta$
- Variance may be fixed  $\sigma^2$ , or can also parametrised
- Policy is Gaussian  $a \sim \mathcal{N}(\mu(s), \sigma^2)$
- The score function is

$$abla_{ heta} \log \pi_{ heta}(s,a) = rac{(a-\mu(s))\phi(s)}{\sigma^2}$$

# Value of a Parameterized Policy

- Now assume policy  $\pi_{\theta}$  is differentiable whenever it is non-zero and we know the gradient  $\nabla_{\theta}\pi_{\theta}(s,a)$
- Recall policy value is  $V(s_0, \theta) = \mathbb{E}_{\pi_{\theta}} \left[ \sum_{t=0}^{T} R(s_t, a_t); \pi_{\theta}, s_0 \right]$  where the expectation is taken over the states & actions visited by  $\pi_{\theta}$
- We can re-express this in multiple ways
  - $V(s_0, \theta) = \sum_a \pi_{\theta}(a|s_0)Q(s_0, a, \theta)$

## Value of a Parameterized Policy

- Now assume policy  $\pi_{\theta}$  is differentiable whenever it is non-zero and we know the gradient  $\nabla_{\theta}\pi_{\theta}(s,a)$
- Recall policy value is  $V(s_0, \theta) = \mathbb{E}_{\pi_\theta} \left| \sum_{t=0}^T R(s_t, a_t); \pi_\theta, s_0 \right|$  where the expectation is taken over the states & actions visited by  $\pi_{\theta}$
- We can re-express this in multiple ways
  - $V(s_0, \theta) = \sum_a \pi_{\theta}(a|s_0)Q(s_0, a, \theta)$   $V(s_0, \theta) = \sum_{\tau} P(\tau; \theta)R(\tau)$
  - - where  $\tau = (s_0, a_0, r_0, ..., s_{T-1}, a_{T-1}, r_{T-1}, s_T)$  is a state-action trajectory,
    - $P(\tau; \theta)$  is used to denote the probability over trajectories when executing policy  $\pi(\theta)$  starting in state  $s_0$ , and
    - $R(\tau) = \sum_{t=0}^{T} R(s_t, a_t)$  the sum of rewards for a trajectory  $\tau$
- To start will focus on this latter definition. See Chp 13.1-13.3 of SB for a nice discussion starting with the other definition

### Likelihood Ratio Policies

- Denote a state-action trajectory as  $\tau = (s_0, a_0, r_0, ..., s_{T-1}, a_{T-1}, r_{T-1}, s_T)$
- Use  $R(\tau) = \sum_{t=0}^{T} R(s_t, a_t)$  to be the sum of rewards for a trajectory  $\tau$
- Policy value is

$$V(\theta) = \mathbb{E}_{\pi_{\theta}} \left[ \sum_{t=0}^{T} R(s_t, a_t); \pi_{\theta} \right] = \sum_{\tau} P(\tau; \theta) R(\tau)$$

- where  $P(\tau; \theta)$  is used to denote the probability over trajectories when executing policy  $\pi(\theta)$
- In this new notation, our goal is to find the policy parameters  $\theta$ :

$$\arg \max_{\theta} V(\theta) = \arg \max_{\theta} \sum_{\tau} P(\tau; \theta) R(\tau)$$



## Likelihood Ratio Policy Gradient

• Goal is to find the policy parameters  $\theta$ :

$$arg \max_{\theta} V(\theta) = arg \max_{\theta} \sum_{\tau} P(\tau; \theta) R(\tau)$$

• Take the gradient with respect to  $\theta$ :

$$\nabla_{\theta} V(\theta) = \nabla_{\theta} \sum_{\tau} P(\tau; \theta) R(\tau)$$

## Likelihood Ratio Policy Gradient

• Goal is to find the policy parameters  $\theta$ :

$$\arg\max_{\theta} V(\theta) = \arg\max_{\theta} \sum_{\tau} P(\tau; \theta) R(\tau)$$

• Take the gradient with respect to  $\theta$ :

$$\nabla_{\theta} V(\theta) = \nabla_{\theta} \sum_{\tau} P(\tau; \theta) R(\tau)$$

$$= \sum_{\tau} \nabla_{\theta} P(\tau; \theta) R(\tau)$$

$$= \sum_{\tau} \frac{P(\tau; \theta)}{P(\tau; \theta)} \nabla_{\theta} P(\tau; \theta) R(\tau)$$

$$= \sum_{\tau} P(\tau; \theta) R(\tau) \underbrace{\frac{\nabla_{\theta} P(\tau; \theta)}{P(\tau; \theta)}}_{\text{likelihood ratio}}$$

$$= \sum_{\tau} P(\tau; \theta) R(\tau) \nabla_{\theta} \log P(\tau; \theta)$$

## Likelihood Ratio Policy Gradient

• Goal is to find the policy parameters  $\theta$ :

$$\arg\max_{\theta} V(\theta) = \arg\max_{\theta} \sum_{\tau} P(\tau; \theta) R(\tau)$$

• Take the gradient with respect to  $\theta$ :

$$\nabla_{\theta} V(\theta) = \sum_{\tau} P(\tau; \theta) R(\tau) \nabla_{\theta} \log P(\tau; \theta)$$

• Approximate with empirical estimate for m sample trajectories under policy  $\pi_{\theta}$ :

$$\nabla_{\theta} V(\theta) \approx \hat{g} = (1/m) \sum_{i=1}^{m} R(\tau^{(i)}) \nabla_{\theta} \log P(\tau^{(i)}; \theta)$$

## Decomposing the Trajectories Into States and Actions

• Approximate with empirical estimate for m sample paths under policy  $\pi_{\theta}$ :

$$abla_{ heta}V( heta) pprox \hat{g} = (1/m)\sum_{i=1}^{m}R( au^{(i)})
abla_{ heta}\log P( au^{(i)})$$

$$\nabla_{\theta} \log P(\tau^{(i)}; \theta) =$$

## Decomposing the Trajectories Into States and Actions

• Approximate with empirical estimate for m sample paths under policy  $\pi_{\theta}$ :

$$abla_{ heta}V( heta) pprox \hat{g} = (1/m)\sum_{i=1}^m R( au^{(i)})
abla_{ heta}\log P( au^{(i)})$$

$$\nabla_{\theta} \log P(\tau^{(i)}; \theta) = \nabla_{\theta} \log \left[ \underbrace{\mu(s_0)}_{\text{Initial state distrib.}} \underbrace{\prod_{t=0}^{T-1} \underbrace{\pi_{\theta}(a_t|s_t)}_{\text{policy}} \underbrace{P(s_{t+1}|s_t, a_t)}_{\text{dynamics model}} \right]$$

$$= \nabla_{\theta} \left[ \log \mu(s_0) + \sum_{t=0}^{T-1} \log \pi_{\theta}(a_t|s_t) + \log P(s_{t+1}|s_t, a_t) \right]$$

$$= \sum_{t=0}^{T-1} \underbrace{\nabla_{\theta} \log \pi_{\theta}(a_t|s_t)}_{\text{no dynamics model required}} \underbrace{\nabla_{\theta} \log \pi_{\theta}(a_t|s_t)}_{\text{no dynamics model required}}$$

#### Score Function

• Consider score function as  $\nabla_{\theta} \log \pi_{\theta}(s,a)$ 

## Likelihood Ratio / Score Function Policy Gradient

- Putting this together
- Goal is to find the policy parameters  $\theta$ :

$$\arg \max_{\theta} V(\theta) = \arg \max_{\theta} \sum_{\tau} P(\tau; \theta) R(\tau)$$

• Approximate with empirical estimate for m sample paths under policy  $\pi_{\theta}$  using score function:

$$\begin{split} \nabla_{\theta} V(\theta) &\approx \hat{g} = (1/m) \sum_{i=1}^{m} R(\tau^{(i)}) \nabla_{\theta} \log P(\tau^{(i)}; \theta) \\ &= (1/m) \sum_{i=1}^{m} R(\tau^{(i)}) \sum_{t=0}^{T-1} \nabla_{\theta} \log \pi_{\theta}(a_t^{(i)}|s_t^{(i)}) \end{split}$$

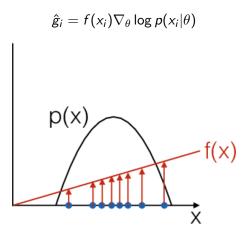
Do not need to know dynamics model



### Score Function Gradient Estimator: Intuition

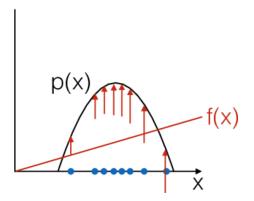
- Consider generic form of  $R(\tau^{(i)})\nabla_{\theta} \log P(\tau^{(i)}; \theta)$ :  $\hat{g}_i = f(x_i)\nabla_{\theta} \log p(x_i|\theta)$
- f(x) measures how good the sample x is.
- Moving in the direction  $\hat{g}_i$  pushes up the logprob of the sample, in proportion to how good it is
- Valid even if f(x) is discontinuous, and unknown, or sample space (containing x) is a discrete set

#### Score Function Gradient Estimator: Intuition



## Score Function Gradient Estimator: Intuition

$$\hat{g}_i = f(x_i) \nabla_{\theta} \log p(x_i | \theta)$$



## Policy Gradient Theorem

• The policy gradient theorem generalizes the likelihood ratio approach

#### Theorem

For any differentiable policy  $\pi_{\theta}(s,a)$ , for any of the policy objective function  $J=J_1$ , (episodic reward),  $J_{avR}$  (average reward per time step), or  $\frac{1}{1-\gamma}J_{avV}$  (average value), the policy gradient is

$$abla_{ heta} J( heta) = \mathbb{E}_{\pi_{ heta}} [
abla_{ heta} \log \pi_{ heta}(s, a) Q^{\pi_{ heta}}(s, a)]$$

 Chapter 13.2 in SB has a nice derivation of the policy gradient theorem for episodic tasks and discrete states

#### Table of Contents

Differentiable Policies

- 4 Policy Gradient Algorithms and Reducing Variance
  - Temporal Structure
  - Baseline
  - Alternatives to MC Returns

#### Table of Contents

Differentiable Policies

- 4 Policy Gradient Algorithms and Reducing Variance
  - Temporal Structure
  - Baseline
  - Alternatives to MC Returns

## Likelihood Ratio / Score Function Policy Gradient

$$\nabla_{\theta} V(\theta) \approx (1/m) \sum_{i=1}^{m} R(\tau^{(i)}) \sum_{t=0}^{T-1} \nabla_{\theta} \log \pi_{\theta}(a_t^{(i)}|s_t^{(i)})$$

- Unbiased but very noisy
- Fixes that can make it practical
  - Temporal structure
  - Baseline
- Next time will discuss some additional tricks

## Policy Gradient: Use Temporal Structure

• Previously:

$$\nabla_{\theta} \mathbb{E}_{\tau}[R] = \mathbb{E}_{\tau} \left[ \left( \sum_{t=0}^{T-1} r_t \right) \left( \sum_{t=0}^{T-1} \nabla_{\theta} \log \pi_{\theta}(a_t | s_t) \right) \right]$$

 We can repeat the same argument to derive the gradient estimator for a single reward term  $r_{t'}$ .

$$abla_{ heta}\mathbb{E}[r_{t'}] = \mathbb{E}\left[r_{t'}\sum_{t=0}^{t'}
abla_{ heta}\log\pi_{ heta}(a_t|s_t)
ight]$$

Summing this formula over t, we obtain

$$V(\theta) = \nabla_{\theta} \mathbb{E}[R] = \mathbb{E}\left[\sum_{t'=0}^{T-1} r_{t'} \sum_{t=0}^{t'} \nabla_{\theta} \log \pi_{\theta}(a_t|s_t)\right]$$
$$= \mathbb{E}\left[\sum_{t=0}^{T-1} \nabla_{\theta} \log \pi_{\theta}(a_t, s_t) \sum_{t'=t}^{T-1} r_{t'}\right]$$

# Policy Gradient: Use Temporal Structure

• Recall for a particular trajectory  $au^{(i)}$ ,  $\sum_{t'=t}^{T-1} r_{t'}^{(i)}$  is the return  $G_t^{(i)}$ 

$$abla_{ heta}\mathbb{E}[R] pprox (1/m) \sum_{i=1}^{m} \sum_{t=0}^{T-1} 
abla_{ heta} \log \pi_{ heta}(a_t, s_t) G_t^{(i)}$$

## Monte-Carlo Policy Gradient (REINFORCE)

Leverages likelihood ratio / score function and temporal structure

$$\Delta\theta_t = \alpha\nabla_\theta \log \pi_\theta(s_t, a_t)G_t$$

#### **REINFORCE:**

```
Initialize policy parameters \theta arbitrarily for each episode \{s_1, a_1, r_2, \cdots, s_{T-1}, a_{T-1}, r_T\} \sim \pi_{\theta} do for t=1 to T-1 do \theta \leftarrow \theta + \alpha \nabla_{\theta} \log \pi_{\theta}(s_t, a_t) G_t endfor endfor return \theta
```

## Likelihood Ratio / Score Function Policy Gradient

$$abla_{ heta}V( heta) pprox (1/m)\sum_{i=1}^{m}R( au^{(i)})\sum_{t=0}^{T-1}
abla_{ heta}\log\pi_{ heta}(a_{t}^{(i)}|s_{t}^{(i)})$$

- Unbiased but very noisy
- Fixes that can make it practical
  - Temporal structure
  - Baseline
  - $\bullet$  Alternatives to using Monte Carlo returns  $R(\tau^{(i)})$  as targets

## Desired Properties of a Policy Gradient RL Algorithm

- Goal: Converge as quickly as possible to a local optima
  - Incurring reward / cost as execute policy, so want to minimize number of iterations / time steps until reach a good policy

#### Table of Contents

- Differentiable Policies
- Temporal Structure

- 5 Policy Gradient Algorithms and Reducing Variance
  - Baseline
  - Alternatives to MC Returns

#### Table of Contents

- Differentiable Policies
- Temporal Structure

- 5 Policy Gradient Algorithms and Reducing Variance
  - Baseline
  - Alternatives to MC Returns

# Policy Gradient: Introduce Baseline

• Reduce variance by introducing a baseline b(s)

$$abla_{ heta} \mathbb{E}_{ au}[R] = \mathbb{E}_{ au} \left[ \sum_{t=0}^{T-1} 
abla_{ heta} \log \pi(a_t | s_t; heta) \left( \sum_{t'=t}^{T-1} r_{t'} - b(s_t) 
ight) 
ight]$$

- For any choice of b, gradient estimator is unbiased.
- Near optimal choice is the expected return,

$$b(s_t) \approx \mathbb{E}[r_t + r_{t+1} + \cdots + r_{T-1}]$$

• Interpretation: increase logprob of action  $a_t$  proportionally to how much returns  $\sum_{t'=t}^{T-1} r_{t'}$  are better than expected

## Baseline b(s) Does Not Introduce Bias-Derivation

$$\begin{split} & \mathbb{E}_{\tau}[\nabla_{\theta}\log\pi(a_t|s_t;\theta)b(s_t)] \\ & = \mathbb{E}_{s_{0:t},a_{0:(t-1)}}\left[\mathbb{E}_{s_{(t+1):\mathcal{T}},a_{t:(\mathcal{T}-1)}}[\nabla_{\theta}\log\pi(a_t|s_t;\theta)b(s_t)]\right] \end{split}$$

## Baseline b(s) Does Not Introduce Bias-Derivation

$$\begin{split} &\mathbb{E}_{\tau} \big[ \nabla_{\theta} \log \pi(a_t | s_t; \theta) b(s_t) \big] \\ &= \mathbb{E}_{s_{0:t}, a_{0:(t-1)}} \big[ \mathbb{E}_{s_{(t+1):\mathcal{T}}, a_{t:(\mathcal{T}-1)}} \big[ \nabla_{\theta} \log \pi(a_t | s_t; \theta) b(s_t) \big] \big] \text{ (break up expectation)} \\ &= \mathbb{E}_{s_{0:t}, a_{0:(t-1)}} \big[ b(s_t) \mathbb{E}_{s_{(t+1):\mathcal{T}}, a_{t:(\mathcal{T}-1)}} \big[ \nabla_{\theta} \log \pi(a_t | s_t; \theta) \big] \big] \text{ (pull baseline term out)} \\ &= \mathbb{E}_{s_{0:t}, a_{0:(t-1)}} \big[ b(s_t) \mathbb{E}_{a_t} \big[ \nabla_{\theta} \log \pi(a_t | s_t; \theta) \big] \big] \text{ (remove irrelevant variables)} \\ &= \mathbb{E}_{s_{0:t}, a_{0:(t-1)}} \left[ b(s_t) \sum_{a} \pi_{\theta}(a_t | s_t) \frac{\nabla_{\theta} \pi(a_t | s_t; \theta)}{\pi_{\theta}(a_t | s_t)} \right] \text{ (likelihood ratio)} \\ &= \mathbb{E}_{s_{0:t}, a_{0:(t-1)}} \left[ b(s_t) \sum_{a} \nabla_{\theta} \pi(a_t | s_t; \theta) \right] \\ &= \mathbb{E}_{s_{0:t}, a_{0:(t-1)}} \left[ b(s_t) \nabla_{\theta} \sum_{a} \pi(a_t | s_t; \theta) \right] \\ &= \mathbb{E}_{s_{0:t}, a_{0:(t-1)}} \left[ b(s_t) \nabla_{\theta} 1 \right] \\ &= \mathbb{E}_{s_{0:t}, a_{0:(t-1)}} \left[ b(s_t) \nabla_{\theta} 1 \right] \\ &= \mathbb{E}_{s_{0:t}, a_{0:(t-1)}} \left[ b(s_t) \nabla_{\theta} 1 \right] \\ &= \mathbb{E}_{s_{0:t}, a_{0:(t-1)}} \left[ b(s_t) \nabla_{\theta} 1 \right] \end{aligned}$$

## "Vanilla" Policy Gradient Algorithm

```
Initialize policy parameter \theta, baseline b
for iteration=1, 2, \cdots do
  Collect a set of trajectories by executing the current policy
  At each timestep t in each trajectory \tau^i, compute
    Return G_t^i = \sum_{t'=t}^{T-1} r_{t'}^i, and
    Advantage estimate \hat{A}_{t}^{i} = G_{t}^{i} - b(s_{t}).
  Re-fit the baseline, by minimizing \sum_{i} \sum_{t} ||b(s_t) - G_t^i||^2,
  Update the policy, using a policy gradient estimate \hat{g},
   Which is a sum of terms \nabla_{\theta} \log \pi(a_t|s_t,\theta) \hat{A}_t.
    (Plug \hat{g} into SGD or ADAM)
endfor
```

#### Other Choices for Baseline?

```
Initialize policy parameter \theta, baseline b
for iteration=1, 2, \cdots do
  Collect a set of trajectories by executing the current policy
  At each timestep t in each trajectory \tau^i, compute
    Return G_t^i = \sum_{t'=t}^{T-1} r_{t'}^i, and
    Advantage estimate \hat{A}_{t}^{i} = G_{t}^{i} - b(s_{t}).
  Re-fit the baseline, by minimizing \sum_i \sum_t ||b(s_t) - G_t^i||^2,
  Update the policy, using a policy gradient estimate \hat{g},
   Which is a sum of terms \nabla_{\theta} \log \pi(a_t|s_t,\theta) \hat{A}_t.
    (Plug \hat{g} into SGD or ADAM)
endfor
```

## Choosing the Baseline: Value Functions

Recall Q-function / state-action-value function:

$$Q^{\pi}(s, a) = \mathbb{E}_{\pi} \left[ r_0 + \gamma r_1 + \gamma^2 r_2 \cdots | s_0 = s, a_0 = a \right]$$

State-value function can serve as a great baseline

$$V^{\pi}(s) = \mathbb{E}_{\pi} \left[ r_0 + \gamma r_1 + \gamma^2 r_2 \cdots | s_0 = s \right]$$
  
=  $\mathbb{E}_{a \sim \pi} [Q^{\pi}(s, a)]$ 

#### Table of Contents

- Differentiable Policies
- Temporal Structure
- Baseline

- 6 Policy Gradient Algorithms and Reducing Variance
  - Alternatives to MC Returns

#### Table of Contents

- Differentiable Policies
- Temporal Structure
- Baseline

- 6 Policy Gradient Algorithms and Reducing Variance
  - Alternatives to MC Returns

## Likelihood Ratio / Score Function Policy Gradient

Recall last time:

$$\nabla_{\theta} V(\theta) \approx (1/m) \sum_{i=1}^{m} R(\tau^{(i)}) \sum_{t=0}^{T-1} \nabla_{\theta} \log \pi_{\theta}(a_t^{(i)}|s_t^{(i)})$$

- Unbiased estimate of gradient but very noisy
- Fixes that can make it practical
  - Temporal structure (discussed last time)
  - Baseline
  - Alternatives to using Monte Carlo returns  $G_t^i$  as estimate of expected discounted sum of returns for the policy parameterized by  $\theta$ ?

## Choosing the Target

- ullet  $G_t^i$  is an estimation of the value function at  $s_t$  from a single roll out
- Unbiased but high variance
- Reduce variance by introducing bias using bootstrapping and function approximation
  - Just like in we saw for TD vs MC, and value function approximation

#### Actor-critic Methods

- Estimate of V/Q is done by a **critic**
- Actor-critic methods maintain an explicit representation of policy and the value function, and update both
- A3C (Mnih et al. ICML 2016) is a very popular actor-critic method

## Policy Gradient Formulas with Value Functions

Recall:

$$egin{aligned} 
abla_{ heta} \mathbb{E}_{ au}[R] &= \mathbb{E}_{ au}\left[\sum_{t=0}^{T-1} 
abla_{ heta} \log \pi(a_t|s_t; heta) \left(\sum_{t'=t}^{T-1} r_{t'} - b(s_t)
ight)
ight] \ 
abla_{ heta} \mathbb{E}_{ au}[R] &pprox \mathbb{E}_{ au}\left[\sum_{t=0}^{T-1} 
abla_{ heta} \log \pi(a_t|s_t; heta) \left(Q(s_t,a_t;oldsymbol{w}) - b(s_t)
ight)
ight] \end{aligned}$$

ullet Letting the baseline be an estimate of the value V, we can represent the gradient in terms of the state-action advantage function

$$abla_{ heta} \mathbb{E}_{ au}[R] pprox \mathbb{E}_{ au} \left[ \sum_{t=0}^{T-1} 
abla_{ heta} \log \pi(a_t | s_t; heta) \hat{A}^{\pi}(s_t, a_t) 
ight]$$

ullet where the advantage function  $A^\pi(s,a)=Q^\pi(s,a)-V^\pi(s)$ 

## Choosing the Target: N-step estimators

$$\nabla_{\theta} V(\theta) \approx (1/m) \sum_{i=1}^{m} \sum_{t=0}^{T-1} R_t^i \nabla_{\theta} \log \pi_{\theta}(a_t^{(i)} | s_t^{(i)})$$

 Note that critic can select any blend between TD and MC estimators for the target to substitute for the true state-action value function.

## Choosing the Target: N-step estimators

$$abla_{ heta}V( heta) pprox (1/m) \sum_{i=1}^{m} \sum_{t=0}^{T-1} R_t^i 
abla_{ heta} \log \pi_{ heta}(a_t^{(i)}|s_t^{(i)})$$

 Note that critic can select any blend between TD and MC estimators for the target to substitute for the true state-action value function.

$$\hat{R}_{t}^{(1)} = r_{t} + \gamma V(s_{t+1})$$

$$\hat{R}_{t}^{(2)} = r_{t} + \gamma r_{t+1} + \gamma^{2} V(s_{t+2}) \qquad \cdots$$

$$\hat{R}_{t}^{(\text{inf})} = r_{t} + \gamma r_{t+1} + \gamma^{2} r_{t+2} + \cdots$$

If subtract baselines from the above, get advantage estimators

$$\hat{A}_{t}^{(1)} = r_{t} + \gamma V(s_{t+1}) - V(s_{t})$$

$$\hat{A}_{t}^{(inf)} = r_{t} + \gamma r_{t+1} + \gamma^{2} r_{t+1} + \dots - V(s_{t})$$

## Check Your Understanding: Blended Advantage Estimators

$$\nabla_{\theta} V(\theta) \approx (1/m) \sum_{i=1}^{m} \sum_{t=0}^{I-1} R_t^i \nabla_{\theta} \log \pi_{\theta}(a_t^{(i)}|s_t^{(i)})$$

If subtract baselines from the above, get advantage estimators

$$\hat{A}_{t}^{(1)} = r_{t} + \gamma V(s_{t+1}) - V(s_{t})$$

$$\hat{A}_{t}^{(\text{inf})} = r_{t} + \gamma r_{t+1} + \gamma^{2} r_{t+1} + \dots - V(s_{t})$$

- Select all that are true
- $\hat{A}_{t}^{(1)}$  has low variance & low bias.
- $\hat{A}_{t}^{(1)}$  has high variance & low bias.
- $\hat{A}_t^{(\infty)}$  low variance and high bias.
- $\hat{A}_{t}^{(\infty)}$  high variance and low bias.
- Not sure

# Check Your Understanding: Blended Advantage Estimators Answers

$$\nabla_{\theta} V(\theta) \approx (1/m) \sum_{i=1}^{m} \sum_{t=0}^{T-1} R_t^i \nabla_{\theta} \log \pi_{\theta}(a_t^{(i)} | s_t^{(i)})$$

• If subtract baselines from the above, get advantage estimators

$$\hat{A}_{t}^{(1)} = r_{t} + \gamma V(s_{t+1}) - V(s_{t})$$

$$\hat{A}_{t}^{(\text{inf})} = r_{t} + \gamma r_{t+1} + \gamma^{2} r_{t+1} + \dots - V(s_{t})$$

• Solution:  $\hat{A}_t^{(1)}$  has low variance & high bias.  $\hat{A}_t^{(\infty)}$  high variance but low bias.

## "Vanilla" Policy Gradient Algorithm

```
Initialize policy parameter \theta, baseline b for iteration=1,2,... do Collect a set of trajectories by executing the current policy At each timestep t in each trajectory \tau^i, compute Advantage\ estimate\ \hat{A}^i_t Update the policy, using a policy gradient estimate \hat{g}, Which is a sum of terms \nabla_{\theta}\log\pi(a_t|s_t,\theta)\hat{A}_t. (Plug \hat{g} into SGD or ADAM) endfor
```

## Class Structure

• Last time: Deep Model-free Value Based RL

This time: Policy Search

Next time: Policy Search Cont.