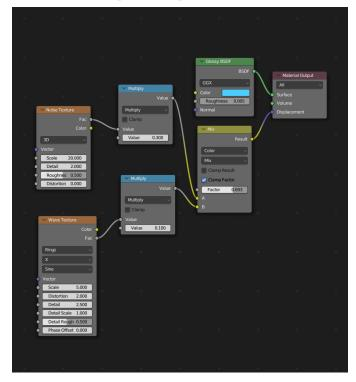
CS148 Final Project

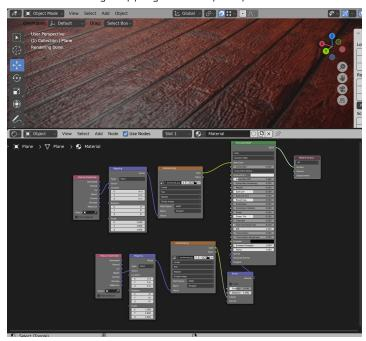
Project Requirements:

- Main geometry from scratch
 - Main Quad made from scratch using Fusion 360 (3D CAD).
 - O Board game made from scratch using subdivisions.
 - Lake Lagunita is made from scratch with poly build.
 - All text (YO sign, "Main Quad," etc.) is made from scratch and extruded.
 - O Dice made from scratch using a Youtube tutorial (<u>link</u>).
 - Red arrow on the game board made from scratch.
 - Palm tree made from scratch using a Youtube tutorial (<u>link</u>).
 - Fences made from scratch on Fusion 360
- UV mapping and texturing from scratch
 - Water for Lake Lagunita using noise and wave nodes:

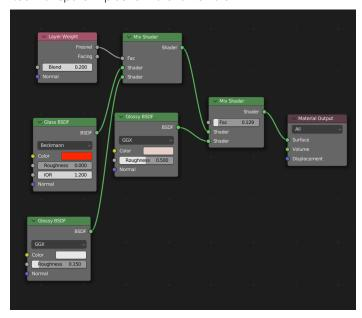


Michael Maffezzoli - maff2023

O Wood table using mapping and bump/displacement nodes:

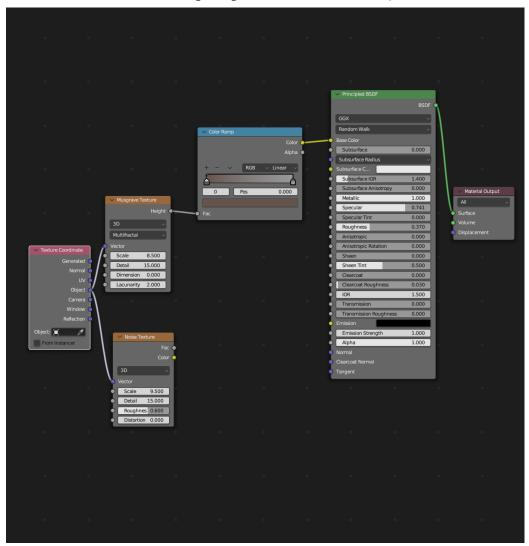


O Red transparent plastic material for die:



Michael Maffezzoli - maff2023

O Bike's brushed metal texture using Musgrave texture and color ramp



- Blender/Cycles advanced feature:
 - O Depth of focus using YO sign as the object in focus (F-stop = 0.2).
- Cite your sources
 - O <u>Low-poly pine tree</u> acquired from Sketchfab.
 - O <u>Bike</u> acquired from Sketchfab.
 - O <u>Low-poly trees/bushes</u> from Sketchfab.

What each member did

- Michael: Main Quad & game board geometry, Lake Lag water, Blender advanced features, lighting
- Sarah: All other textures/materials, rest of geometry made from scratch

Sarah Chung - chvng

Michael Maffezzoli - maff2023

 Both collaborated and worked together in person to decide on composition and additional modeling changes.

Downloaded assets

- Bike
- Low-poly pine tree
- Low-poly trees

Tutorials used are listed next to their counterparts.