# Strings and Recursion

Friday Four Square! Today at 4:15PM outside Gates.

### Announcements

- Three Handouts Today:
  - Assignment 1: Welcome to C++!
  - Submitting Assignments
  - Debugging with Visual Studio/Xcode
- Assignment 1 (Welcome to C++!) out, due next Friday, April 13 at 10:00AM.
  - Warm up with C++!
  - Play around with strings and recursion!

### The CS106B Grading Scale

++ +✓+  $\checkmark$ <u>\_</u>\_

### Assignment Grading

- You will receive two scores: a functionality score and a style score.
- The **functionality score** is based on correctness.
  - Do your programs produce the correct output?
  - Do they work on all legal inputs?
- The **style score** is based on how well your program is written.
  - Are your programs well-structured?
  - Do you use variable naming conventions consistently?

### Late Days

- Everyone has **two** free "late days" to use as you see fit.
- A "late day" is an automatic extension for one *class period* (Monday to Wednesday, Wednesday to Friday, or Friday to Monday).
- If you need an extension beyond late days, please talk to Zach.

### Section Signups

- Section signups are open right now. They close Sunday at 5PM.
- Sign up for section at

#### http://cs198.stanford.edu/section

• Link available on the CS106B course website.

## Strings

### Strings

- A **string** is a (possibly empty) sequence of characters.
- Strings in C++ are conceptually similar to strings in Java.
- There are several minor differences:
  - Different names for similar methods.
  - Different behavior for similar methods
- And some really major differences:
  - Two types of strings in C++.

### C++ Strings

- C++ strings are represented with the string type.
- To use string, you must

#### #include <string>

at the top of your program.

- You can get the number of characters in a string by calling str.length()
- You can read a single character in a string by writing

#### str[index]

• Despite the above syntax, C++ strings are not arrays; it's just a convenient syntactic shortcut.

### **Operations on Characters**

- In C++, the header <cctype> contains a variety of useful functions that you can apply to characters.
- The following functions check whether a character is of a given type:

isalpha isdigit isalnum islower isupper isspace ispunct

### Strings are Mutable

- In a major departure from Java, C++ strings are mutable and can be modified.
- Change an individual character:

str[index] = ch

• Append more text:

#### str += text

 These operations directly change the string itself, rather than making a copy of the string.

### **Other Important Differences**

• In C++, the == operator can directly be used to compare strings:

```
if (str1 == str2) {
    /* strings match */
}
```

 In C++, you can search a string for some other string by using the find method (instead of indexOf). find returns string::npos instead of -1 if the string isn't found:

```
if (str1.find(str2) != string::npos) {
    /* strings match */
}
```

 In C++, you can get a substring of a string by calling the substr method. substr takes in a start position and length (not an end position!)

```
string allButFirstChar = str.substr(1);
string lateChars = str.substr(str.length() - 5, 2);
```

### Even More Differences

- In Java, you can concatenate just about anything with a string.
- In C++, you can only concatenate strings and characters onto other strings.
- We provide a library "strlib.h" to make this easier.

### And the Biggest Difference

- In C++, there are two types of strings:
  - C-style strings, inherited from the C programming language, and
  - C++ strings, a library implemented in C++.
- Any string literal is a C-style string.
- Almost none of the operations we've just described work on C-style strings.
- Takeaway point: Be careful with string literals in C++.
  - Use the string type whenever possible.

#### string s = "Nubian " + "ibex";

#### string s = "Nubian " + "ibex";

Each of these strings is a C-style string, and C-style strings cannot be added with +. This code doesn't compile.

#### string s = "Nubian " + "ibex";

#### string s = string("Nubian ") + "ibex";

#### string s = string("Nubian ") + "ibex";

Now that we explicitly add a cast from a C-style string to a C++-style string, this code is legal. If you need to perform concatenations like this ones, make sure to cast at least one of the string literals to a C++ string.

### **Recursion and Strings**

### Thinking Recursively

if (problem is sufficiently simple) {
 Directly solve the problem.
 Return the solution.

#### } **else** {

}

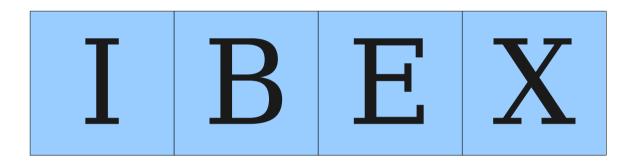
Split the problem up into one or more smaller problems with the same structure as the original.Solve each of those smaller problems.Combine the results to get the overall solution.Return the overall solution.

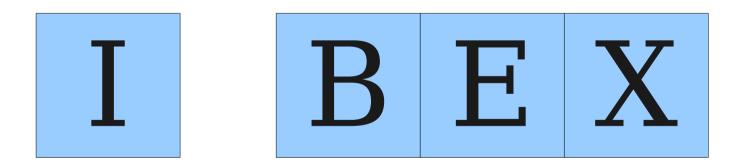
### Thinking Recursively

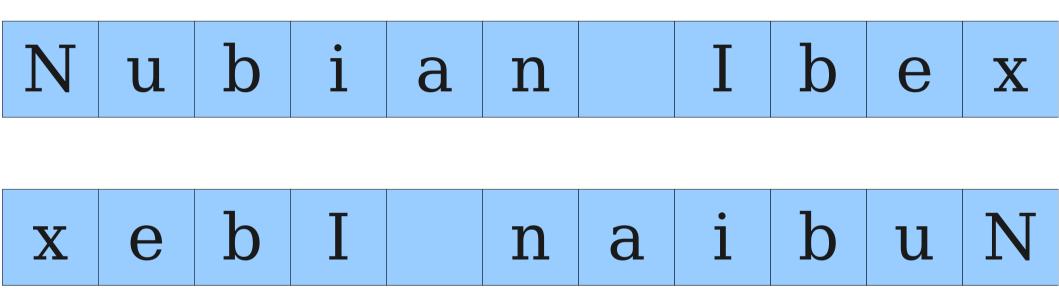


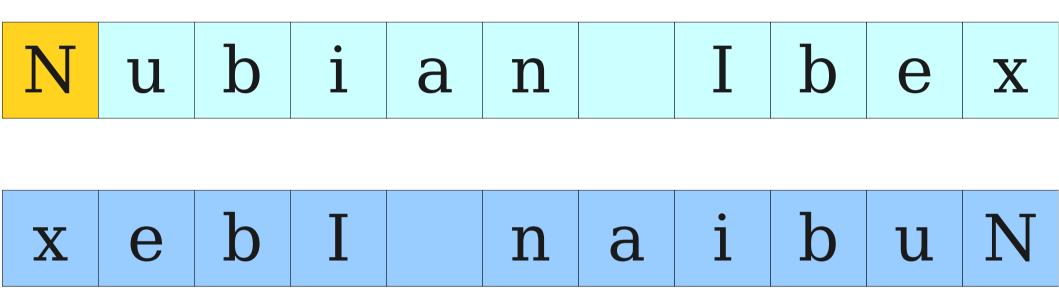


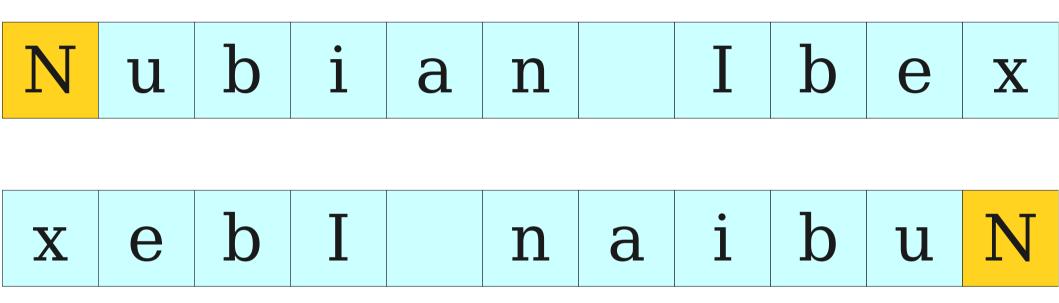
### Thinking Recursively

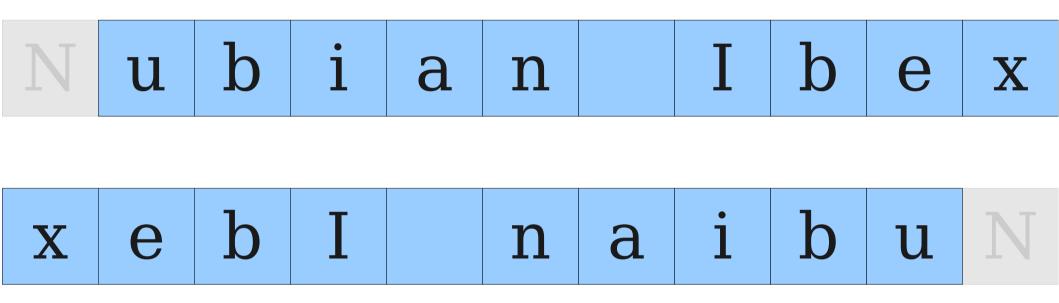


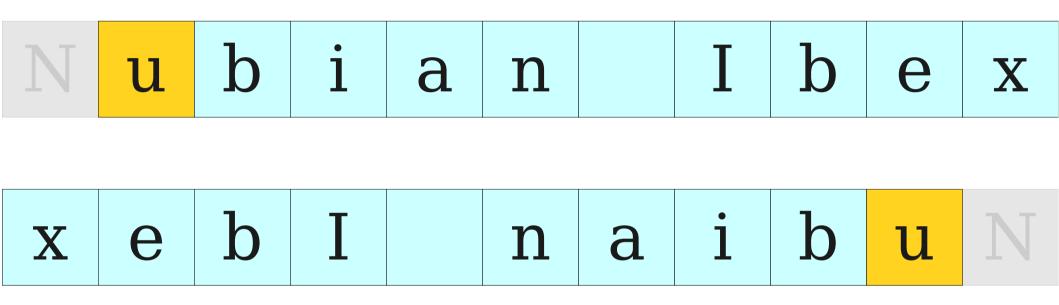














#### reverse("TOP") = reverse("OP") + T

reverse("TOP") = reverse("OP") + T

reverse("OP")

reverse("TOP") = reverse("OP") + T

reverse("
$$OP$$
") = reverse(" $P$ ") +  $O$ 

reverse("") = ""

lettersIn(" R & D ")





#### lettersIn(" $\mathbf{R} \& \mathbf{D}$ ") = $\mathbf{R}$ + lettersIn(" $\& \mathbf{D}$ ")

# lettersIn(" $\mathbb{R} \otimes \mathbb{D}$ ") = $\mathbb{R}$ + lettersIn(" $\mathbb{O} \mathbb{D}$ ") lettersIn(" $\mathbb{O} \mathbb{D}$ ")

lettersIn("  $\mathbb{R} \otimes \mathbb{D}$  ") =  $\mathbb{R}$  + lettersIn("  $\mathbb{E} \mathbb{D}$  ")
lettersIn("  $\mathbb{E} \mathbb{D}$  ")

# lettersIn(" $\mathbb{R} \otimes \mathbb{D}$ ") = $\mathbb{R}$ + lettersIn(" $\mathbb{E} \otimes \mathbb{D}$ ") lettersIn(" $\mathbb{E} \otimes \mathbb{D}$ ")

## lettersIn(" $\mathbb{R} \otimes \mathbb{D}$ ") = $\mathbb{R}$ + lettersIn(" $\mathbb{E} \mathbb{D}$ ") lettersIn(" $\mathbb{E} \mathbb{D}$ ")

lettersIn("  $\mathbb{R} \otimes \mathbb{D}$  ") =  $\mathbb{R}$  + lettersIn("  $\mathbb{O} \mathbb{D}$  ")
lettersIn("  $\mathbb{O} \mathbb{D}$  ") = lettersIn("  $\mathbb{D}$  ")

lettersIn("  $\mathbb{R} \otimes \mathbb{D}$  ") =  $\mathbb{R}$  + lettersIn("  $\otimes \mathbb{D}$  ")
lettersIn("  $\otimes \mathbb{D}$  ") = lettersIn("  $\mathbb{D}$  ")
lettersIn("  $\mathbb{D}$  ")

lettersIn("  $\mathbb{R} \otimes \mathbb{D}$  ") =  $\mathbb{R}$  + lettersIn("  $\otimes \mathbb{D}$  ")
lettersIn("  $\otimes \mathbb{D}$  ") = lettersIn("  $\mathbb{D}$  ")
lettersIn("  $\mathbb{D}$  ") =  $\mathbb{D}$  + lettersIn("")

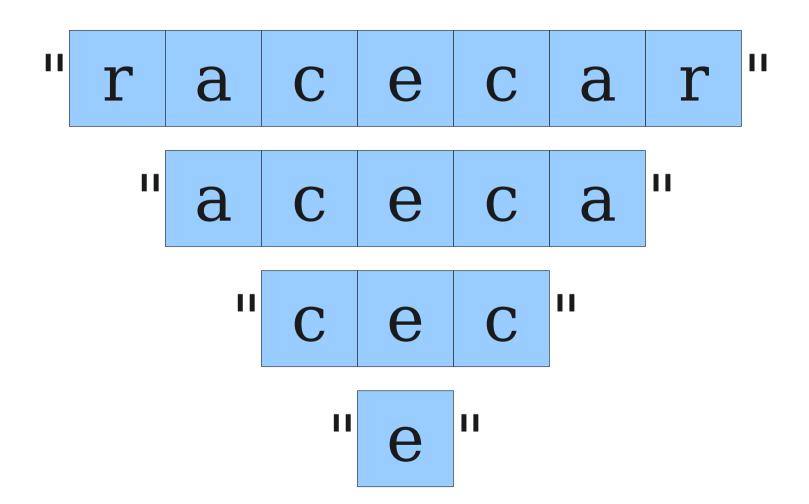
lettersIn("  $\mathbb{R} \otimes \mathbb{D}$  ") =  $\mathbb{R}$  + lettersIn("  $\otimes \mathbb{D}$  ")
lettersIn("  $\otimes \mathbb{D}$  ") = lettersIn("  $\mathbb{D}$  ")
lettersIn("  $\mathbb{D}$  ") =  $\mathbb{D}$  + lettersIn("")

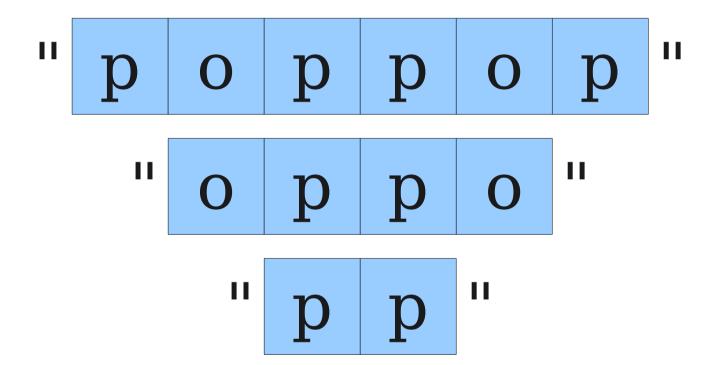
lettersIn("")

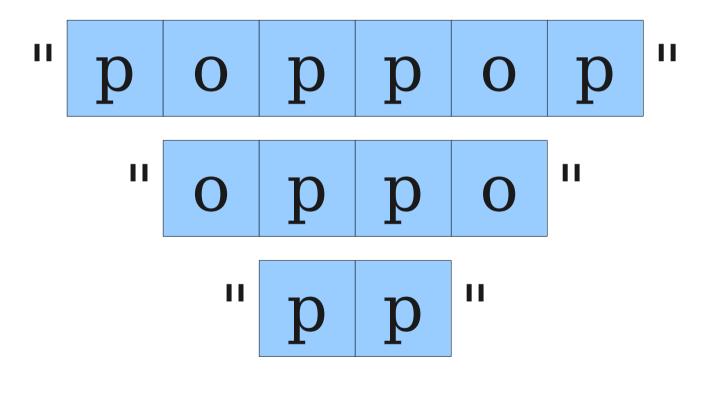
- lettersIn("  $\mathbb{R} \otimes \mathbb{D}$  ") =  $\mathbb{R}$  + lettersIn("  $\otimes \mathbb{D}$  ")
  lettersIn("  $\otimes \mathbb{D}$  ") = lettersIn("  $\mathbb{D}$  ")
  lettersIn("  $\mathbb{D}$  ") =  $\mathbb{D}$  + lettersIn("")
- lettersIn("") = ""

### Palindromes

- A palindrome is a string whose letters are the same forwards and backwards.
- For example:
  - Go hang a salami! I'm a lasagna hog.
  - Mr. Owl ate my metal worm.
  - Anne, I vote more cars race Rome to Vienna.







II II